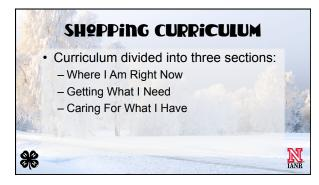


1







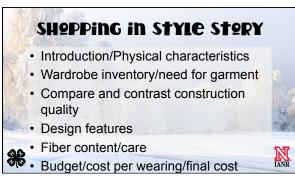




- Minimum of 3 color CLOSE UP photos required
- Up to 5 more photos to show accessories/mix & match
- Include full front view, back view and side view

IANR.

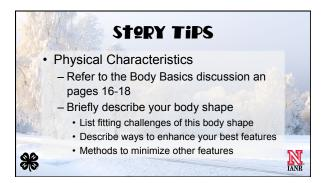
• Stand straight and tall



	• Introduction	
	 Avoid "My name is" 	
X	 Give some interesting facts about yourself such as 	
an and	What you like to do	1.
(Altre	Years in 4-H and favorite projects Where you attend school	1
-	 Previous shopping experiences including successes and challenges 	

VR

NI IANR



- Wardrobe Inventory/Need for Garment
- How will this garment(s)fill a void in your inventory?
- For what occasion will this garment be used?
- When was the last time you did a inventory?
- How much do you have in your clothing 8 budget?

	STORY TIPS	
	 Shopping Experience(s) 	
- Al	 Stores where you shopped and type of garments you found 	
A. A.	 Discuss each garment Cost 	1.
i in	• Fit – Are there any problems? Are they fixable? Can you alter the garment without much cost or effort?	1
-	Color, pattern and fabric	
00	 Fiber – What is the fiber content? 	N
80	Care - Does it have a care label?	IAN





	51	t ⊆ Ę	Y	Ti	PS	
nator		et n	orv	voa	rina	

Estimated cost per wearing

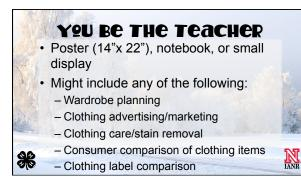
- Cost of garment divided by estimated times to be worn for the life of the garment.
- Consider the cost of caring for the garment
 - Include in cost of caring for garment supplies (detergent, softener, etc.) for

IANR

doing a load or dry cleaning.

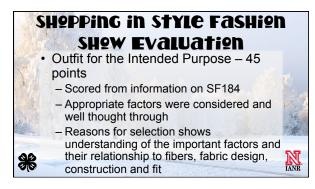
Netebeek Evaluatien

- Physical Characteristics & Fit 10 points
- Wardrobe Inventory 10 points
- Budget 10 points
- Compare/Contrast Shopping Story 65 points IANR.
- Presentation of Exhibit 5 points



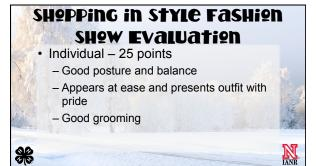




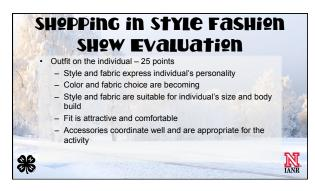


7





IANR



8

